
Stuga


Microline Sawing & Machining Centre





SAWING MODULE

Stuga Microline Cutting and Prepping





FOOTPRINT

13.5 METERS X 2.3 METERS

AVAILABLE AS

RIGHT TO LEFT OR

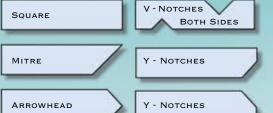
LEFT TO RIGHT

FLOW DIRECTION

DOUBLE PLUNGE FACILITY PREPS BOTH SIDES
OF TRICKLE VENT OR DOOR SIMULTANEOUSLY
DRAMATICALLY INCREASING OUTPUT OF THESE
PRODUCTS

Centre for Volume Production





MACHINING MODULE CAPABILITY

UNLIMITED NUMBER OF DIFFERENT PREPS CAN
BE APPLIED FROM ANY SIDE AT ANY ANGLE 0-360
DEGREES

ALL DRAINAGE

CONCEALED / FACE, INTERNALLY OR EXTERNALLY
GLAZED, UPSTAND REMOVAL, PRESSURE
EQUALISATION

SPOT PREPS FOR EASIER ASSEMBLY
FRICTION STAY PILOT HOLES, DOOR HINGES, ANTIBOW WEDGE, ANTI-JEMMY WEDGE, CASEMENT
KEEPS, ALUMINIUM LOW THRESHOLD SPOT PREP

TRICKLE VENTS:

FRAME OR SASH, THROUGH CHAMBER OR LEG

Door Locks in any combination (including double plunge)

SINGLE, 3 OR 4 POINT, STABLE DOORS, FRENCH /
SLAVE DOORS, PATIO DOOR LOCKS, HINGE DOOR

DOOR LOCK JAMB

LETTER PLATES

INCLUDING FIXING HOLES

ESPAG AND SHOOTBOLT LOCKS

TILT & TURN HINGES & LOCKS, FULLY

REVERSIBLE HINGES & LOCKS

MECHANICAL TRANSOM

FRAME DRILLING, REINFORCING RELIEF PORT,
BEAD CHANNEL FORMING

V NOTCHING FROM BOTH SIDES
Y NOTCHING (HALF V NOTCH BEFORE REVERSEBUTT PREP)

NOTE! ALL BRITISH AND IRISH WINDOW
PROFILES CAN BE ACCOMMODATED AND NO
CONTOUR BLOCKS OR OTHER TOOLING IS
REQUIRED. THE MICROLINE CAN PROCESS MOST
KNOWN PROFILES.



Stuga Machinery Technical Specification

ALL MACHINES HAVE THE FOLLOWING FEATURES AS STANDARD TEAMVIEWER INTERNET DIAGNOSTICS INDUSTRIAL GRADE PC MICROSOFT WINDOWS TOUCHSCREEN CONTROL ETHERNET NETWORK CONNECTION FULL OPERATOR AND MAINTENANCE TRAINING FULL PROJECT MANAGEMENT OF INSTALLATION PROCESS

TIMINGS (WINDOWS PER 40HR WEEK 100% EFFICIENCY)

OPTIONAL EQUIPMENT

BARCODE READER

ANGLED DRAINAGE HEAD

TIMINGS INCLUDE THESE PREPS:- ALL DRAINAGE, V & Y NOTCHES, ESPAGS, 1 X 4000MM TRICKLE VENT PER FRAME, DOOR LOCK, DOOR LOCK JAMB, LETTER

PLATE, DOOR HINGES						
	ROUTER	SAW	ECOLINE	MICROLINE	ZXЗ	ZX4
TYPICAL MIX OUTPUT (WINDOWS	ONLY) N/A	997	450	423	774	997
TOP HUNG OVER FIXED	N/A	1450	550	440	1005	1450
SIDE HUNG / TOP OVER FIXED	N/A	900	400	325	650	900
STANDARD DOOR WITH MIDRAIL	400	650	250	380	510	600
STANDARD DOOR WITH MIDRAIL	400	650	250	366	310	000
CAPACITY						
PROFILE WIDTH (MM)	Min 10	45	45	45	45	45
	Max 100	130	130	130	130	130
PROFILE HEIGHT (MM)	Min 10	40	55	55	55	55
	Max 150	140	80	85	85	85
LOADED PROFILE LENGTH (MM)	Min 100	500	300	700	700	700
	MAX UNLIMITED	6500	4000	6500	6500	6500
FINISHED CUT LENGTH (MM)	Min N/A	285	N/A	285	285	285
THISTIED COT ELICOTTI (MIM)	MAX N/A	6500	N/A	4100	6500	6500
INFEED TABLE DOCUTIONS	N/A	8	6	8	8	8
INFEED TABLE POSITIONS	N/A	0	O	8	8	8
S B						
SPINDLES FOR ROUTING				_	_	
HEADS	3	N/A	2	5	5	8
POWER (KW)	0.1	N/A	0.75	0.75	0.75	0.75
TOOL SIZE (MM)	2.5мм - 10мм	N/A	5мм	2.5мм-16мм	2.5мм-16мм	2.5мм-16мм
SPEED (RPM)	11000	N/A	18000	18000	18000	18000
Double Plunge	No	N/A	No	YES	YES	YES
NOTCHING HEADS						
HEADS	N/A	N/A	2	2	2	4
			0.75	0.75	0.75	0.75
POWER (KW)	N/A	N/A				
SPEED (RPM)	N/A	N/A	3000	3000	3000	3000
BLADE DIAMETER	N/A	N/A	200	200	200	200
SAWING HEADS						
Power (kW)	N/A	1.5	N/A	1.5	1.5	1.5
SPEED (RPM)	N/A	3000	N/A	3000	3000	3000
BLADE DIAMETER	N/A	400	N/A	400	400	400
ROTATION (DEGREES)	N/A	-45 / 0 / +45	N/A	-45 / 0 / +45	-45 / 0 / +45	-45/0/+45
NOTATION (BECKEES)	19/6	43 / 6 / 1 43	14/6	43/3/143	43/3/143	43737143
POSITIONAL AXES						
		6	. =	2	2	2
TRAVERSE SPEED (M/S)	1	6	1.5	2	2	2
NUMBER OF AXES	3	1	6	6	6	7
SERVICES						
Phase	3ph + Neutral	3ph + Neutral	3ph + Neutral	3ph + Neutral	3ph + Neutral	3ph + Neutral
CURRENT (A)	16	16	16	20	20	20
VOLTAGE (V)	415 +/-10%	415 +/-10%	415 +/-10%	415 +/-10%	415 +/-10%	415 +/-10%
FREQUENCY (Hz)	50	50	50	50	50	50
AIR PRESSURE (BAR)	6	6	6	6	6	6
MAX AIR CONSUMPTION (CFM)	5	35	30	45	45	45
NETWORK	CAT-5	CAT-5	CAT-5	CAT-5	CAT-5	CAT-5
DIAGNOSTIC CAMERAS	No	No	2	3	3	4
MACHINING CAPABILITY						
ALL DRAINAGE	No	N/A	YES	YES	YES	YES
UPSTAND REMOVAL	No	N/A	YES	YES	YES	YES
ESPAG AND SHOOTBOLT LOCKS	YES	N/A	YES	YES	YES	YES
TRICKLE VENTS	YES	N/A	YES	YES	YES	YES
Door Locks	YES	N/A	YES	YES	YES	YES
DOOR LOCK JAMB	YES	N/A	YES	YES	YES	YES
LETTER PLATES	YES	N/A	YES	YES	YES	YES
SPOT PREPS	YES	N/A	NOT RECOMMENDED		YES	YES
	YES					YES
MECHANICAL TRANSOM		N/A	YES	YES	YES	
V Notching (Both Sides)	No	N/A	YES	YES	YES	YES
Y NOTCHING (BOTH SIDES)	No	N/A	YES	YES	YES	YES
Q-Cuts	No	N/A	No	YES	YES	YES
SAWING CADADI: 17						
SAWING CAPABILITY		V= -		1/	3/	\/
SQUARE END	N/A	YES	N/A	YES	YES	YES
MITRED END	N/A	YES	N/A	YES	YES	YES
ARROW-HEAD END	N/A	YES	N/A	YES	YES	YES
			G	B	B	B B
	e		SWARF BIN	BARCODE PRINTER	BARCODE PRINTER	BARCODE PRINTER
STANDARD EQUIPMENT	FULL ACOUSTIC GUARDING	BARCODE PRINTER				
STANDARD EQUIPMENT	FULL ACOUSTIC GUARDING	BAR OPTIMISING SOFTWARE	BARCODE READER	BAR OPTIMISING SOFTWARE	BAR OPTIMISING SOFTWARE	BAR OPTIMISING SOFTWARE
STANDARD EQUIPMENT	FULL ACOUSTIC GUARDING				BAR OPTIMISING SOFTWARE OFFCUT STORAGE	
STANDARD EQUIPMENT	FULL ACOUSTIC GUARDING	BAR OPTIMISING SOFTWARE	BARCODE READER	BAR OPTIMISING SOFTWARE	BAR OPTIMISING SOFTWARE	BAR OPTIMISING SOFTWARE
STANDARD EQUIPMENT	FULL ACOUSTIC GUARDING	BAR OPTIMISING SOFTWARE OFFCUT STORAGE	BARCODE READER	BAR OPTIMISING SOFTWARE OFFCUT STORAGE	BAR OPTIMISING SOFTWARE OFFCUT STORAGE	BAR OPTIMISING SOFTWARE OFFCUT STORAGE
STANDARD EQUIPMENT	FULL ACOUSTIC GUARDING	BAR OPTIMISING SOFTWARE OFFCUT STORAGE PROFILE WIDTH MEASURING	BARCODE READER	BAR OPTIMISING SOFTWARE OFFCUT STORAGE OFFCUT MEASURING	BAR OPTIMISING SOFTWARE OFFCUT STORAGE OFFCUT MEASURING	BAR OPTIMISING SOFTWARE OFFCUT STORAGE OFFCUT MEASURING
STANDARD EQUIPMENT	FULL ACOUSTIC GUARDING	BAR OPTIMISING SOFTWARE OFFCUT STORAGE PROFILE WIDTH MEASURING EXTRACTION	BARCODE READER	BAR OPTIMISING SOFTWARE OFFCUT STORAGE OFFCUT MEASURING PROFILE WIDTH MEASURING	BAR OPTIMISING SOFTWARE OFFCUT STORAGE OFFCUT MEASURING PROFILE WIDTH MEASURING	BAR OPTIMISING SOFTWARE OFFCUT STORAGE OFFCUT MEASURING PROFILE WIDTH MEASURING

NOTE! ANY OUTPUT FIGURES QUOTED ARE BASED ON CERTAIN ASSUMPTIONS AND ARE NOT GUARANTEED. IF YOU WOULD LIKE EXACT OUTPUT FIGURES FOR ANY MACHINE PLEASE FORWARD DETAILED INFORMATION ON VOLUMES, STYLES, OPERATIONS, PROFILES AND SIZES AND WE WILL OFFER A DETAILED REPORT WHICH CAN BE GUARANTEED. IN THE INTEREST OF CONSTANT IMPROVEMENT STUGA RESERVE THE RIGHT TO MAKE CHANGES TO THE ABOVE AT ANY TIME WITHOUT NOTICE.

MOD FOR LARGER HEIGHT FOR VS

OUTERFRAME

MOD FOR LARGER WIDTH



0845 652 8685 www.stuga.co.uk

STUGA MACHINERY IS A MEMBER OF THE STUGA MACHINERY GROUP OF COMPANIES

NR31 DLU.



MACHINES MAY VARY IN LOOKS AND SPECIFICATION AND ARE DEPICTED IN THIS PUBLICATION ONLY AS AN ILLUSTRATION. STUGA RESERVES THE RIGHT TO MAKE CHANGES TO DESIGN, SPECIFICATION OR APPEARANCE AT ANY TIME